

Consider a point P equidistant from two charges +q and -q as shown.

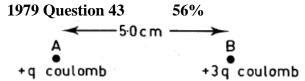
The electric field at *P* will be

A. zero.

**B.** parallel to the line joining the charges.

**C.** perpendicular to the line joining the charges.

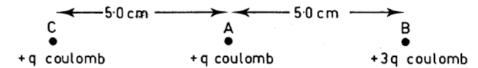
**D.** parallel to the line QP.



The magnitude of the force exerted by A on B is  $2.0 \times 10^{-5}$  N. What is the magnitude of the force exerted by B on A?

#### 1979 Question 44 56%

A third charged sphere, C, is placed 5.0 cm from A.



What is the magnitude of the force exerted by C on B?

#### 1979 Question 45 51%

What is the magnitude and direction of the net force on A? Indicate the direction of this force by writing L (to the left) or R (to the right).

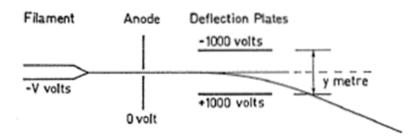
#### 1977 Question 52 43%

Two insulated uncharged metal spheres are each given net charges of +Q coulomb. The force each exerts on the other is F newton when they are placed d m apart. What distance apart should the spheres be if the force between them is to be 3F?

#### **1977 Question 53** 44%

The spheres are now returned to their original separation of d m. What charge should be added to one of the spheres if the force between them is to be - 2F?

#### 1973 Question 85 32%



The heated filament of a cathode ray tube is at a potential of -V volt. Electrons emitted from it are accelerated towards the anode which is at a potential of 0 volt. The electrons start at rest and reach the anode with a velocity of  $6.0 \times 10^7$  m s<sup>-1</sup>. What is the value of V?

Data : Charge on electron,  $e = 1.6 \times 10^{-19}$  coulomb Mass of electron,  $m = 9.1 \times 10^{-31}$  kg.

#### 1973 Question 86 41%

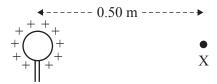
The stream of electrons enters a region of uniform electric field, E, in the space between plane, parallel deflection plates separated by a spacing of y metre. The top plate is at a potential of -1000 volt and the bottom plate at +1000 volt. The magnitude of E is  $2.0 \times 10^5$  newton coulomb<sup>-1</sup>. What is the spacing between the plates y?

#### 1973 Question 87 26%

What is the acceleration of the electrons in the region between the plates?

## **✓** Question 3

A Van de Graaff generator, which is a piece of electric field demonstration equipment, consists of a small sphere that is electrically charged, as shown in the diagram below.



A particular Van de Graaff generator has a sphere that has a charge of  $5.0 \times 10^{-7}$  coulombs on it. Take the Coulomb's law constant to be  $k = 9.0 \times 10^9$  N m<sup>2</sup> C<sup>-2</sup>.

Which one of the following best gives the magnitude of the electric field at point X in the diagram above, 0.50 m from the sphere?

- **A.**  $1.8 \times 10^{-2} \text{ V m}^{-1}$
- **B.**  $3.6 \times 10^{-2} \text{ V m}^{-1}$
- C.  $1.8 \times 10^4 \text{ V m}^{-1}$
- **D.**  $3.6 \times 10^4 \text{ V m}^{-1}$

# ✓ Question 2 (6 marks)

The electron gun section of a particle accelerator accelerates electrons between two plates that are 10 cm apart and have a potential difference of 5000 V between them.

#### Data

mass of electron	$9.1 \times 10^{-31} \text{ kg}$
charge on electron	$(-) 1.6 \times 10^{-19} $ C

Calculate the electric field between the plates. Include an appropriate unit.	2 mar
Calculate the magnitude of the force on an electron between the plates.	2 mar
N.	
N	

 $\mathrm{m}~\mathrm{s}^{-1}$ 

/	<u>'</u> ~						
•	()	П	es	ti	O	n	4

A small sphere has a charge of  $2.0 \times 10^{-6}$  C on it. Take  $k = 8.99 \times 10^{9}$  N m<sup>2</sup> C<sup>-2</sup>.

The strength of the electric field due to this charge at a point 3.0 m from the sphere is best given by

- **A.**  $2.0 \times 10^{-3} \text{ V m}^{-1}$
- **B.**  $6.0 \times 10^{-3} \text{ V m}^{-1}$
- C.  $9.0 \times 10^{-3} \text{ V m}^{-1}$
- **D.**  $2.0 \times 10^3 \text{ V m}^{-1}$

#### **Instructions for Section B**

Answer all questions in the spaces provided. Write using blue or black pen.

Where an answer box is provided, write your final answer in the box.

If an answer box has a unit printed in it, give your answer in that unit.

In questions where more than one mark is available, appropriate working **must** be shown.

Unless otherwise indicated, the diagrams in this book are **not** drawn to scale.

Take the value of g to be 9.8 m s<sup>-2</sup>.

#### Question 1 (5 marks)

An electric field accelerates a proton between two plates. The proton exits into a region of uniform magnetic field at right angles to its path, directed out of the page, as shown in Figure 1.

#### Data

mass of proton	$1.7 \times 10^{-27} \text{ kg}$
charge on proton	$+1.6 \times 10^{-19} \mathrm{C}$
accelerating voltage	10 kV
distance between plates	20 cm
strength of magnetic field	$2.0 \times 10^{-2} \mathrm{T}$

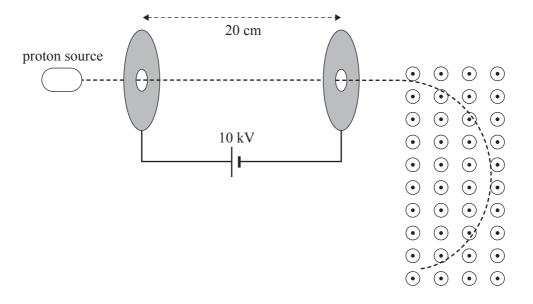


Figure 1

$ m V~m^{-1}$	
Calculate the speed of the proton as it exits the electric field. Show your working.	2 m
$\mathrm{m}\;\mathrm{s}^{-1}$	
	2 m

#### **Instructions for Section B**

Answer all questions in the spaces provided. Write using blue or black pen.

Where an answer box is provided, write your final answer in the box.

If an answer box has a unit printed in it, give your answer in that unit.

In questions where more than one mark is available, appropriate working **must** be shown.

Unless otherwise indicated, the diagrams in this book are **not** drawn to scale.

Take the value of g to be  $9.8 \text{ m s}^{-2}$ .

#### **Question 1** (7 marks)

Electrons are accelerated from rest between two plates that are 50 cm apart, as shown in Figure 1. The electrons emerge from the second plate at a speed, v, of  $4.2 \times 10^7$  m s<sup>-1</sup>. Ignore relativistic effects.

#### **Data**

mass of electron	$9.1 \times 10^{-31} \text{ kg}$
charge on electron	$-1.6 \times 10^{-19} \mathrm{C}$

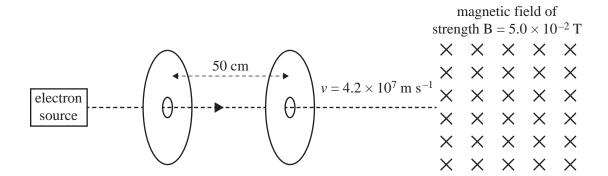
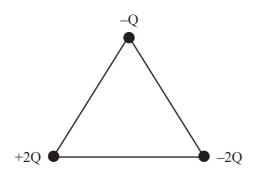


Figure 1

Three charges (-Q, +2Q, -2Q) are placed at the vertices of an isosceles triangle, as shown below.



Which one of the following arrows best represents the direction of the net force on the charge –Q?

A. •

B. ----

C.



D.

Figure 2 shows two equal positive stationary point charges placed near each other.
$\oplus$ $\oplus$
Figure 2  Sketch on Figure 2 the shape and direction of the electric field lines. Use at least eight field lines.

## **SECTION A – Multiple-choice questions**

#### **Instructions for Section A**

Answer all questions in pencil on the answer sheet provided for multiple-choice questions.

Choose the response that is **correct** or that **best answers** the question.

A correct answer scores 1; an incorrect answer scores 0.

Marks will **not** be deducted for incorrect answers.

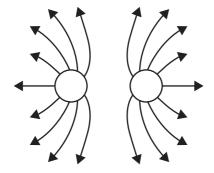
No marks will be given if more than one answer is completed for any question.

Unless otherwise indicated, the diagrams in this book are **not** drawn to scale.

Take the value of g to be 9.8 m s<sup>-2</sup>.

#### **Question 1**

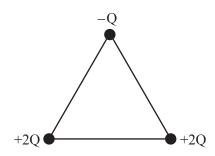
The diagram below shows the electric field lines between two charges of equal magnitude.



The best description of the two charges is that the

- **A.** charges are both positive.
- **B.** charges are both negative.
- C. charges can be either both positive or both negative.
- **D.** left-hand charge is positive and the right-hand charge is negative.

Three charges, -Q, +2Q and +2Q, are placed at the vertices of an equilateral triangle, as shown below.



Which one of the following arrows best represents the direction of the net force on the charge –Q?

A.



B.



C.



D.



#### **Instructions for Section B**

Answer all questions in the spaces provided.

Where an answer box is provided, write your final answer in the box.

If an answer box has a unit printed in it, give your answer in that unit.

In questions where more than one mark is available, appropriate working **must** be shown.

Unless otherwise indicated, the diagrams in this book are **not** drawn to scale.

Take the value of g to be 9.8 m s<sup>-2</sup>.

#### **Question 1** (3 marks)

A small sphere carrying a charge of  $-2.7 \,\mu\text{C}$  is placed between charged parallel plates, as shown in Figure 1. The potential difference between the plates is set at 15.5 V, which just holds the sphere stationary. The electric field between the plates is uniform.

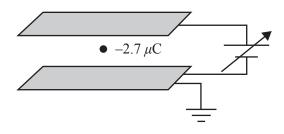


Figure 1

In which direction (up, down, right, left) will the sphere move if the voltage is increased?	1 m
Calculate the value of the electric force that is holding the sphere stationary if the plates are 2.0 mm apart. Show your working.	2 m
	_
	_
N	

## Question 2 (8 marks)

An electron is accelerated from rest by a potential difference of  $V_0$ . It emerges at a speed of  $2.0\times10^7$  m s<sup>-1</sup> into a magnetic field, B, of strength  $2.5\times10^{-3}$  T and follows a circular arc, as shown in Figure 2.

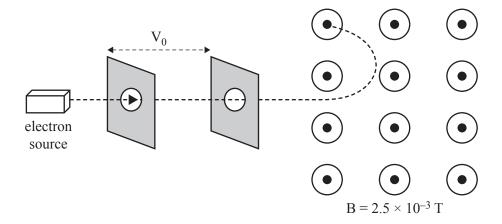
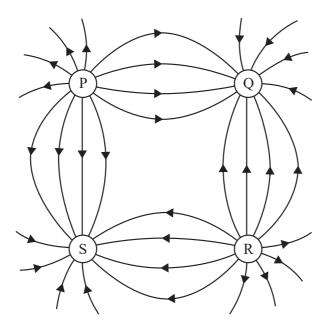


Figure 2

kV	

The diagram below shows the electric field lines between four charged spheres: P, Q, R and S. The magnitude of the charge on each sphere is the same.



Which of the following correctly identifies the type of charge (+ positive or – negative) that resides on each of the spheres P, Q, R and S?

	P	Q	R	S
A.	_	+	_	+
В.	+	-	+	_
C.	_	_	+	+
D.	+	+	-	-

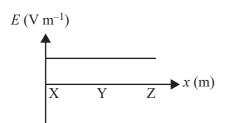
The diagram below shows two parallel metal plates with opposite charges on each plate.

X, Y and Z represent different distances from the positive plate.

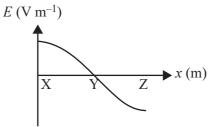
+	+	+	+
		X	
		Y	
		Z	
_	_	_	

Which one of the following graphs best shows the electric field strength, E, versus the position, x, between the two parallel plates?

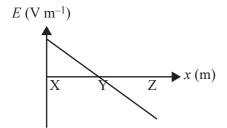
A.



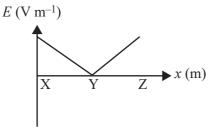
В.



C.



D.



#### **Question 5** (9 marks)

Figure 5 shows a stationary electron (e<sup>-</sup>) in a uniform magnetic field between two parallel plates. The plates are separated by a distance of  $6.0 \times 10^{-3}$  m, and they are connected to a 200 V power supply and a switch. Initially, the plates are uncharged. Assume that gravitational effects on the electron are negligible.

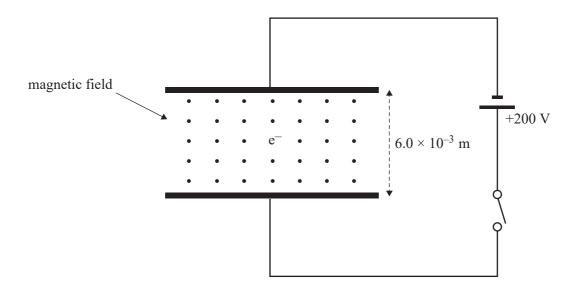


Figure 5

working.	magnitude and the direction of any electric force now acting on the electron. Show your	3 mai
		-
		-
		-
		-
	N. Dimetion	
	N Direction	

#### **Instructions for Section B**

Answer all questions in the spaces provided.

Where an answer box is provided, write your final answer in the box.

If an answer box has a unit printed in it, give your answer in that unit.

In questions where more than one mark is available, appropriate working **must** be shown.

Unless otherwise indicated, the diagrams in this book are **not** drawn to scale.

Take the value of g to be 9.8 m s<sup>-2</sup>.

#### **Question 1** (4 marks)

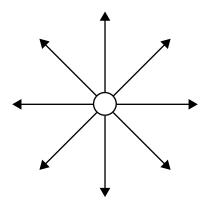
A particle with mass m and charge q is accelerated from rest by a potential difference, V. The only force acting on the particle is due to the electric field associated with this potential difference.

used in you	ir answer.	fucie is given by v	$-\sqrt{\frac{m}{m}}$ and state	the principle of physics	2
Calculate tl	he speed of an elec	tron accelerated fr	om rest by a potent	ial difference of 200 V.	
Calculate tl	he speed of an elec	tron accelerated fr	om rest by a potent	ial difference of 200 V.	2
Calculate tl	he speed of an elec	tron accelerated fr	om rest by a potent	ial difference of 200 V.	2
Calculate tl	he speed of an elec	tron accelerated fr	om rest by a potent	ial difference of 200 V.	2

22 PHYSICS EXAM	4
Question 4	
Two point charg	ges, $Q$ and $4Q$ , are placed 12 cm apart, as shown in the diagram below.
	Q
	<b>◄</b> 12 cm <b>&gt;</b>
On the straight	line between the charges $Q$ and $4Q$ , the electric field is
	verywhere.

B. zero at a point 2.4 cm from Q.
C. zero at a point 3 cm from Q.
D. zero at a point 4 cm from Q.

Consider the diagram below, which shows a stationary object with field lines that extend outwards from the object.



The field shown is most likely to be identified as an example of

- **A.** an electric field that is uniform.
- **B.** an electric field that is non-uniform.
- **C.** a gravitational field that is uniform.
- **D.** a gravitational field that is non-uniform.

#### **Instructions for Section B**

Answer all questions in the spaces provided.

Where an answer box is provided, write your final answer in the box.

If an answer box has a unit printed in it, give your answer in that unit.

In questions where more than one mark is available, appropriate working **must** be shown.

Unless otherwise indicated, the diagrams in this book are **not** drawn to scale.

Take the value of g to be 9.8 m s<sup>-2</sup>.

#### **Question 1** (3 marks)

Two small charges, A and B, are placed 6.0 cm apart in a straight line, as shown in Figure 1.

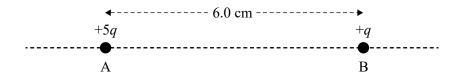


Figure 1

Charge A has a magnitude of $+5q$ coulombs and charge B has a magnitude of $+q$ coulombs.						
If the force exerted by charge A on charge B is $5.1 \times 10^{-24}$ N to the right, determine the value of q.						

#### **Question 2** (3 marks)

A positively charged particle carrying a charge of  $+1.5 \times 10^{-8}$  C enters a region between two large, charged plates with opposite charges, as shown in Figure 2.

The potential difference between the plates is 2.0 kV, and the kinetic energy of the charged particle as it enters the hole is  $2.8 \times 10^{-5}$  J. Ignore gravitational effects and air resistance.

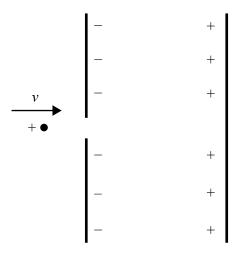


Figure 2

Ariel and Jamie discuss what they think will happen to the particle after it enters the region between the two equally but oppositely charged plates.

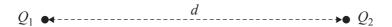
Ariel says that the particle has insufficient kinetic energy to reach the positively charged plate and will travel part of the way before returning towards the negatively charged plate.

Jamie says that the particle will collide with the positively charged plate and then head back towards the negatively charged plate.

Evaluate Ariel and Jamie's statements, giving clear reasons for your answer.

	· · · · · · · · · · · · · · · · · · ·	

The diagram below shows two charges,  $Q_1$  and  $Q_2$ , separated by a distance, d.



There is a force, F, acting between the two charges.

Which one of the following is closest to the magnitude of the force acting between the two charges if both d and the charge on  $Q_1$  are halved?

- A.  $\frac{F}{4}$
- **B.** *F*
- **C.** 2*F*
- **D.** 4*F*